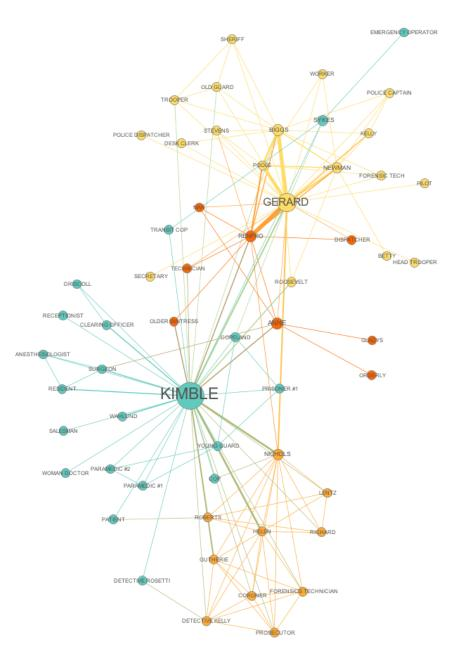


SNA 3A: Centrality

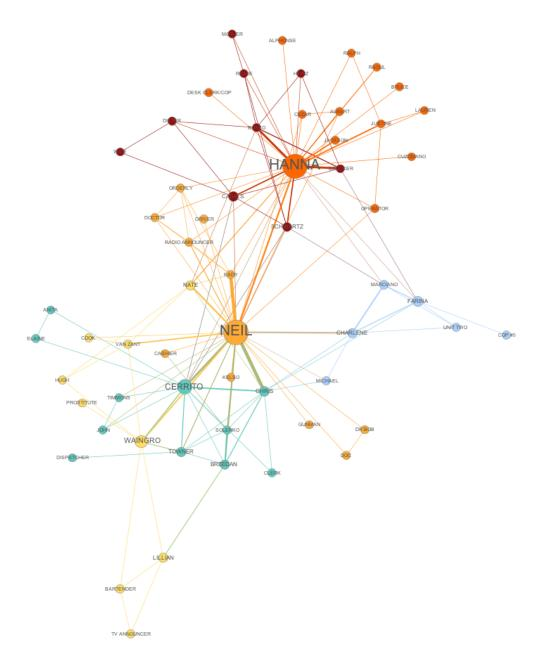
Lada Adamic



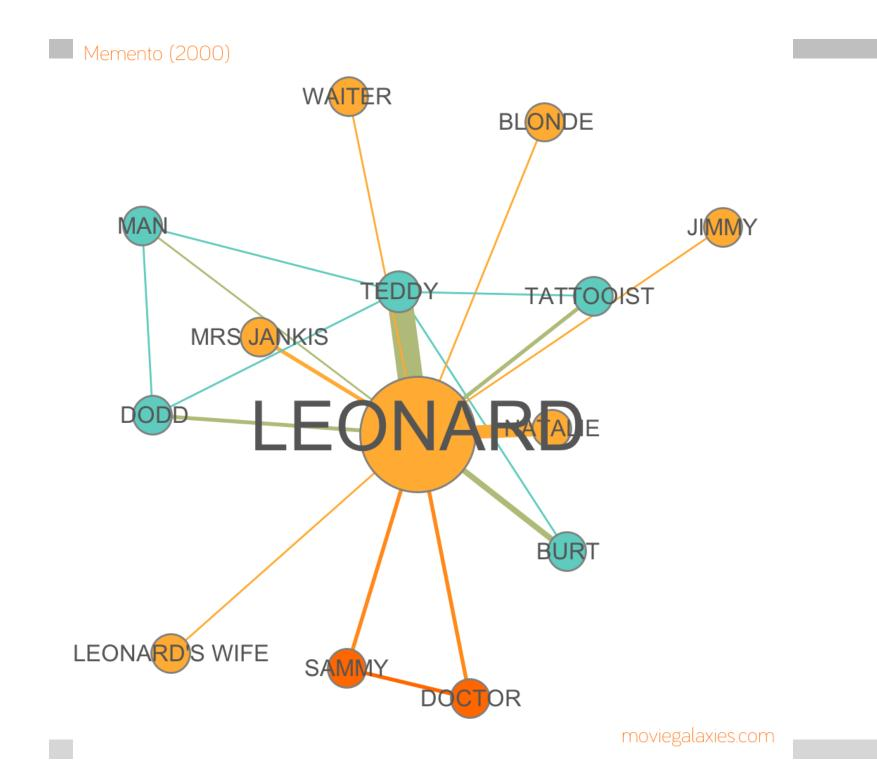




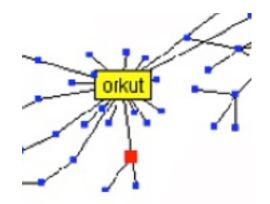




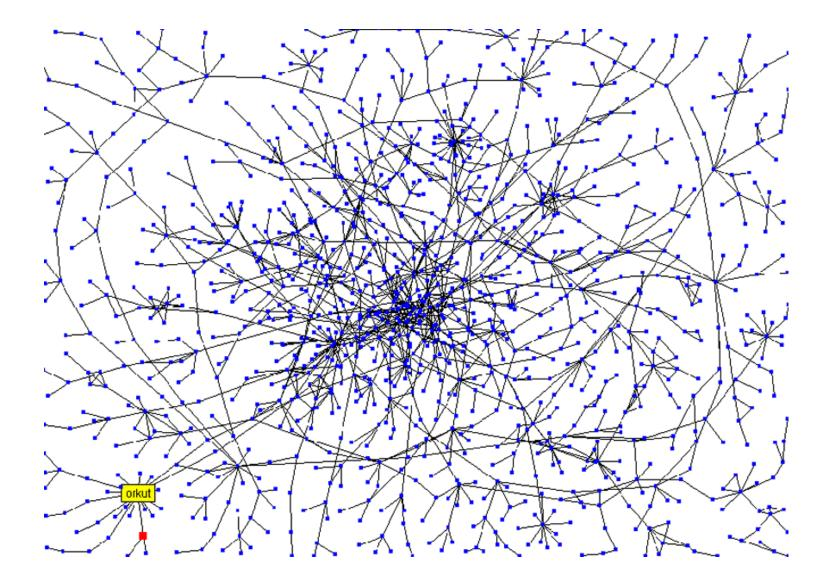
moviegalaxies.com



is counting the edges enough?



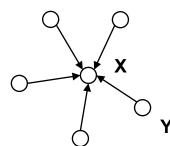
Stanford Social Web (ca. 1999)

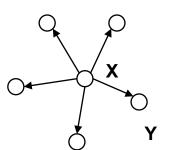


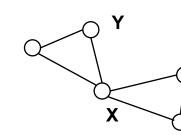
network of personal homepages at Stanford

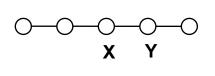
different notions of centrality

In each of the following networks, X has higher centrality than Y according to a particular measure







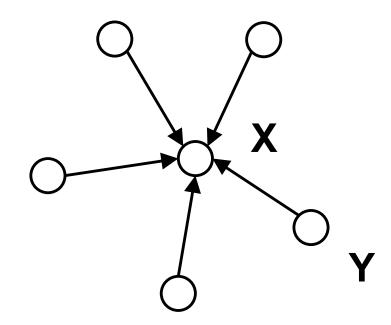


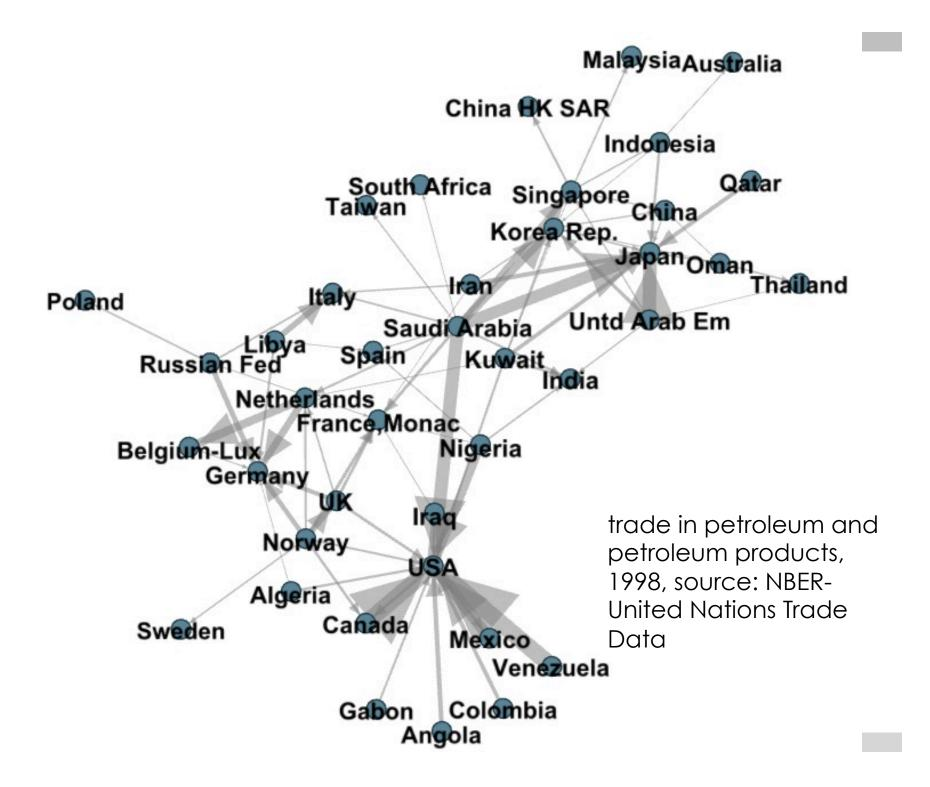
indegree

outdegree

betweenness closeness

review: indegree

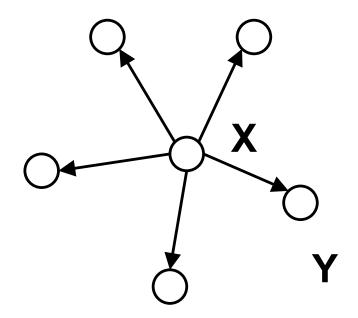


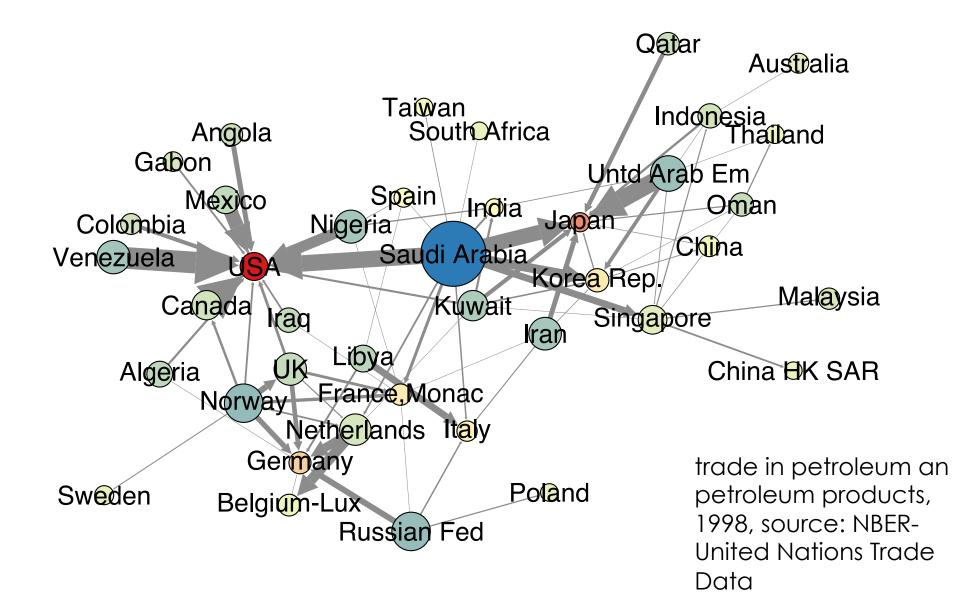


Quiz Q:

- Which countries have high indegree (import petroleum and petroleum products from many others)
 - Saudi Arabia
 - Japan
 - Iraq
 - USA
 - Venezuela

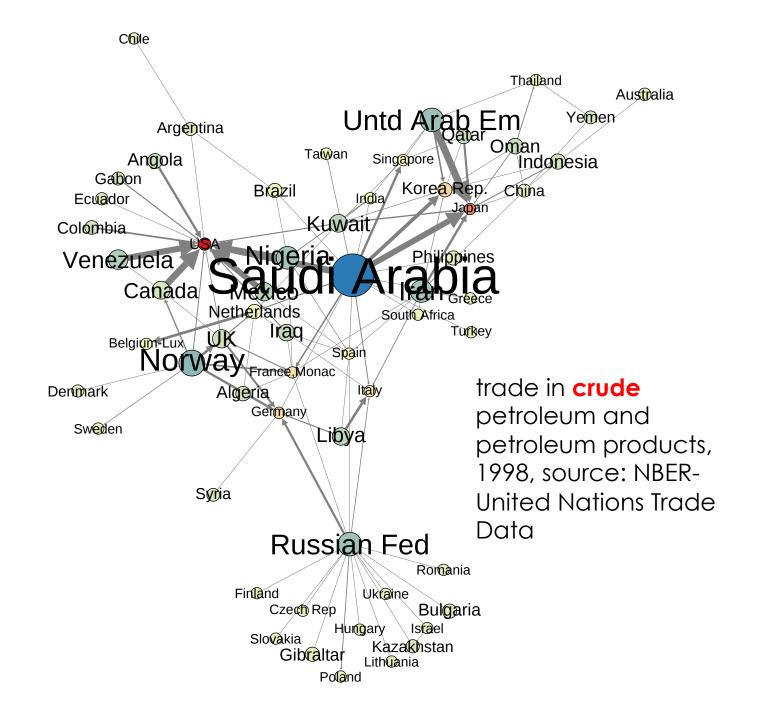
review: outdegree





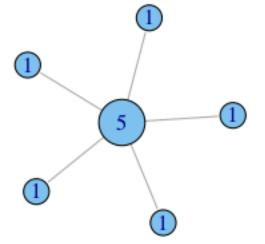
Quiz Q:

- Which country has low outdegree but exports a significant quantity (thickness of the edges represents \$\$ value of export) of petroleum products
 - Saudi Arabia
 - Japan
 - Iraq
 - USA
 - Venezuela



putting numbers to it

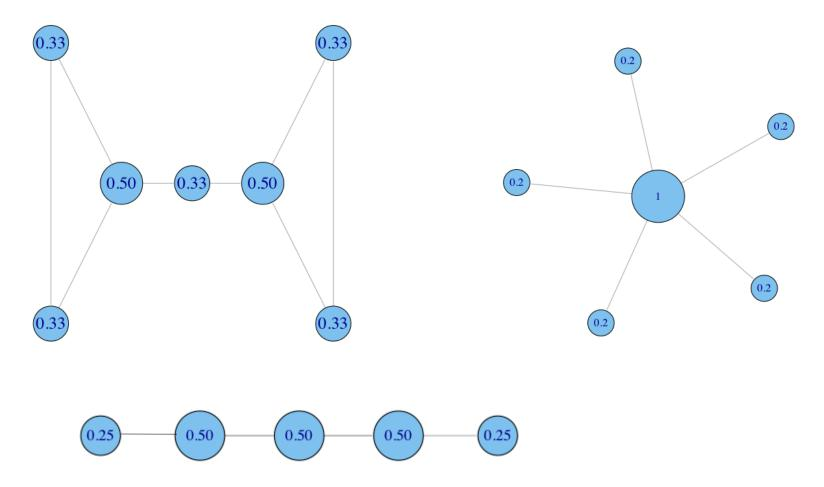
Undirected degree, e.g. nodes with more friends are more central.



Assumption: the connections that your friend has don't matter, it is what they can do directly that does (e.g. go have a beer with you, help you build a deck...)

normalization

divide degree by the max. possible, i.e. (N-1)



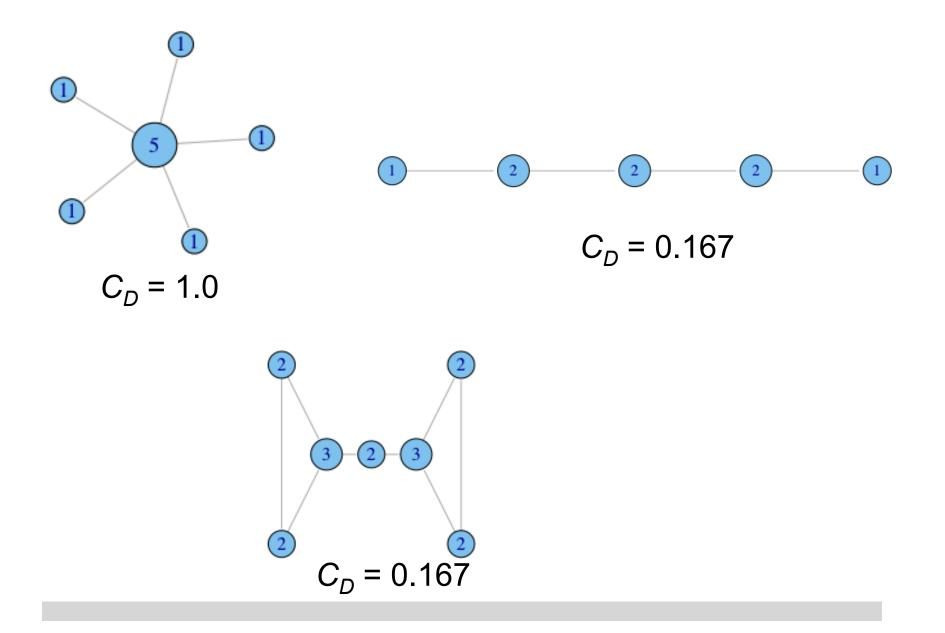
centralization: skew in distribution

How much variation is there in the centrality scores among the nodes?

Freeman's general formula for centralization (can use other metrics, e.g. gini coefficient or standard deviation):

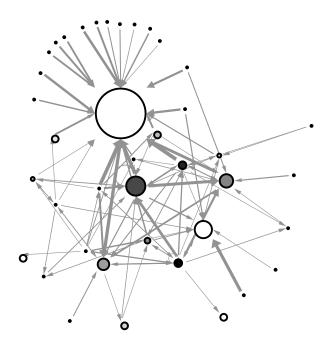
$$C_{D} = \frac{\sum_{i=1}^{g} \left[C_{D}(n^{*}) - C_{D}(i) \right]}{\left[(N-1)(N-2) \right]}$$

degree centralization examples

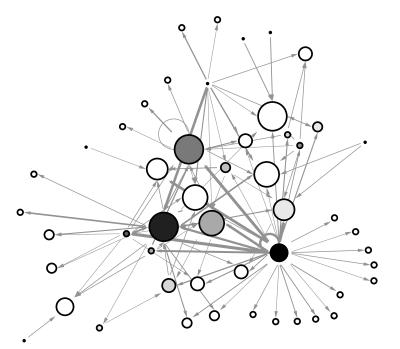


real-world examples

example financial trading networks



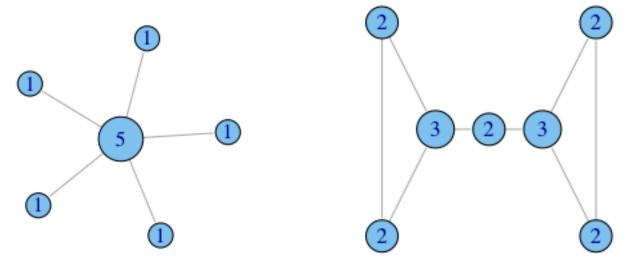
high in-centralization: one node buying from many others



low in-centralization: buying is more evenly distributed


what does degree not capture?

In what ways does degree fail to capture centrality in the following graphs?



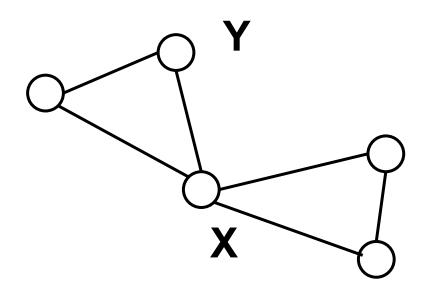


Stanford Social Web (ca. 1999)




network of personal homepages at Stanford


Brokerage not captured by degree



constraint

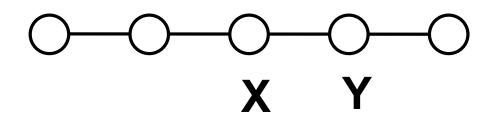


constraint



betweenness: capturing brokerage

Intuition: how many pairs of individuals would have to go through you in order to reach one another in the minimum number of hops?



betweenness: definition

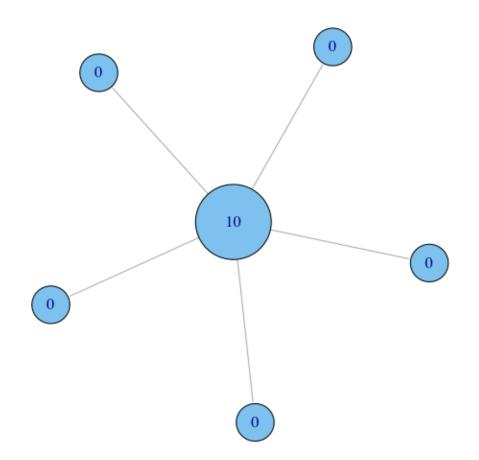
$$C_B(i) = \sum_{j < k} g_{jk}(i) / g_{jk}$$

Where g_{jk} = the number of shortest paths connecting *jk* $g_{jk}(i)$ = the number that actor *i* is on.

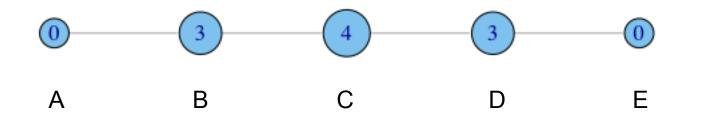
Usually normalized by:

$$C'_{B}(i) = C_{B}(i) / [(n-1)(n-2)/2]$$
number of pairs of vertices excluding the vertex itself

non-normalized version:

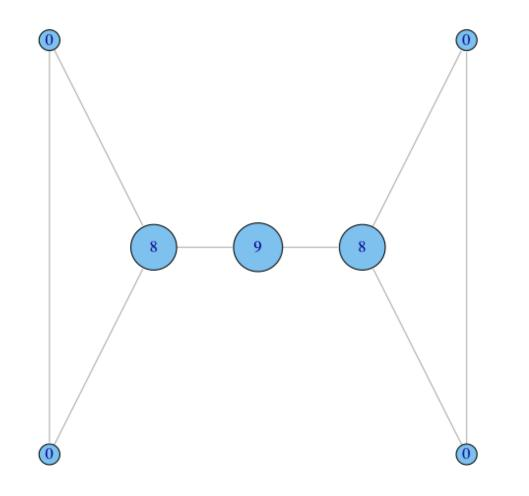


non-normalized version:

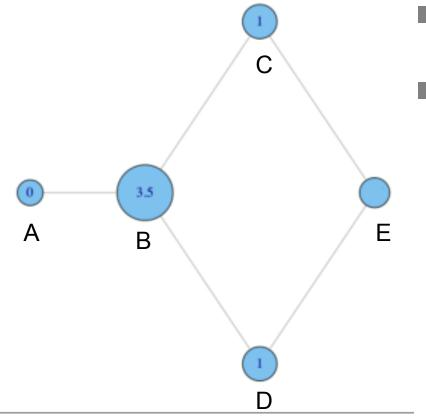


- A lies between no two other vertices
- B lies between A and 3 other vertices: C, D, and E
- C lies between 4 pairs of vertices (A,D),(A,E),(B,D),(B,E)
- note that there are no alternate paths for these pairs to take, so C gets full credit

non-normalized version:



non-normalized version:

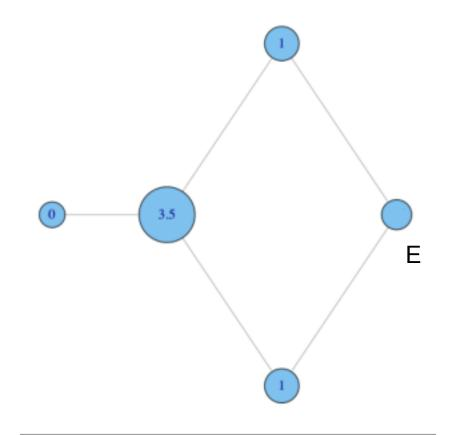


why do C and D each have betweenness 1?
 They are both on shortest paths for pairs (A,E), and (B,E), and so must share credit:

 1/2+1/2 = 1


Quiz Question

■ What is the betweenness of node E?



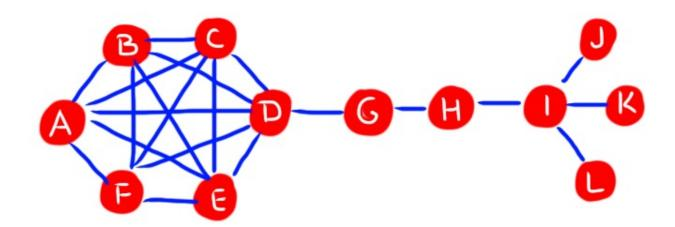
betweenness: example

Lada's old Facebook network: nodes are sized by degree, and colored by betweenness.




Quiz Q:

Find a node that has high betweenness but low degree



Quiz Q:

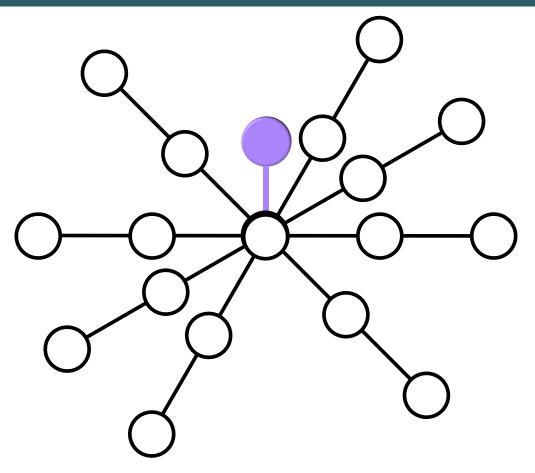
Find a node that has low betweenness but high degree



closeness

- What if it's not so important to have many direct friends?
- Or be "between" others
- But one still wants to be in the "middle" of things, not too far from the center

need not be in a brokerage position



closeness: definition

Closeness is based on the length of the average shortest path between a node and all other nodes in the network

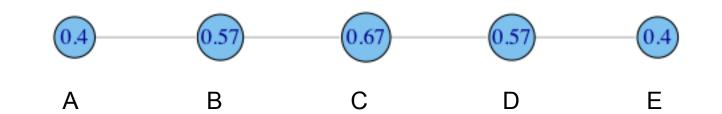
Closeness Centrality:

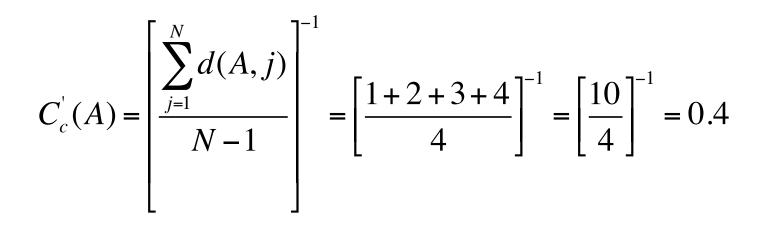
$$C_c(i) = \left[\sum_{j=1}^N d(i,j)\right]^{-1}$$

Normalized Closeness Centrality

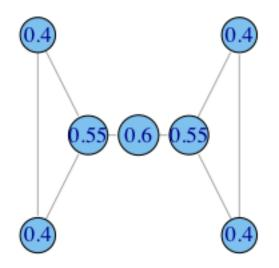
$$C_{C}(i) = (C_{C}(i))/(N-1)$$

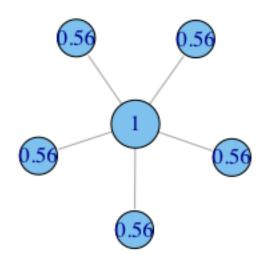
closeness: toy example





closeness: more toy examples





Quiz Q:

Which node has relatively high degree but low closeness?

